Leaching of Metals, Organic Carbon and Nutrients from Municipal Waste under Semi-Arid Conditions

Iqbal, H.^{1,2*}, Anwar Baig. M.¹, Usman Hanif, M.¹, Usman Ali, S. M.¹and Flury, M.²

¹Institute of Environmental Sciences and Engineering, School of Civil and Environmental Engineering, National University of Sciences and Technology, Sector H-12, Islamabad, Pakistan ²Department of Crop and Soil Sciences, Washington State University, Puyallup, WA 98371, USA

ABSTRACT: A large portion of municipal waste, disposed in landfills, is organic in nature. This organic material starts decomposing soon after the disposal in landfills. The decomposition leads to the generation of in situ leachate, and this leachate can contain substantial amounts of contaminants. Under arid conditions, leachate is solely generated by waste decomposition, as little input of external water occurs due to rain. The objective of this study was to characterize the in situ leachate from typical waste streams in Pakistan. We collected fresh municipal solid wastes typical of household, mixed, and restaurant waste, and analyzed the leachates for volume and water quality parameters. The wastes released up to 30% of their initial moisture as leachate and the leachate contained metals, organic carbon, and nutrients at concentrations many times higher than the environmental water quality standards for waste water discharge. As landfill leachate in Pakistan is usually not contained or collected, the in situ leachate is a source of surface and ground water contamination. Methods have to be developed and implemented to prevent leaching of contaminants into underlying soils and sediments, and subsequently into ground and surface waters.

Key words: Waste, Leachate, Settlement, DOC, Moisture

INTRODUCTION

Landfilling is a convenient and economical way of municipal solid waste disposal, but if done improperly, it adversely affects air, soil, and water quality by liquid and gas emissions (El-Fadel et al., 1997). These emissions are dependent upon the waste composition, initial moisture content, percolation, weather conditions, degree of compaction, and waste decomposition rates. In many countries, particularly the developing countries, municipal solid waste is dumped directly to the open lands without any pretreatment or processing. This creates aesthetic nuisance for people living around the dumpsite and can deteriorate the groundwater resources through leaching of contaminants (Kanmani and Gandhimathi, 2013). Leachate is the liquid owing from the lower boundaries of waste dumps driven by gravity. This leachate can mobilize contaminants and transport them to the underlying soils and ultimately to the groundwater. An important feature of leachates is the diversity and quantity of contaminants that they contain. Oman and Junestedt (2008) characterized leachates from 12 municipal landfills and identified 90

organic compounds and 50 inorganic elements. These contaminants adversely affect the environment upon exposure to the leachate. Toufexi et al. (2013) studied the impact of landfill leachate on mussels and human cells, and concluded that leachate can cause genoand cyto-toxicity to marine biota as well as humans. Leachate quantity and quality depends on multiple factors in landfills. The major factors affecting the leachate quantity include water intrusions (like rain, snow, and groundwater), landfill operations (compaction, pre-treatment, and daily cover), physical characteristics (initial moisture content, permeability, age, density, and particle size) and internal processes (settlement and organic material decomposition rate). Leachate quality is mainly influenced by waste characteristics (composition and age), site operations (treatment, liquid waste co-disposal, and quality of water entering the landfill), and chemical reactions (biodegradation, adsorption, hydrolysis, dissolution, dilution, contact time, partitioning, and precipitation) (El-Fadel et al., 2002). Kjeldsen et al. (2002) reviewed the long-term composition of municipal solid waste leachate and reported that the waste type and internal

^{*}Corresponding author E-mail: hamid_nust@yahoo.com

processes affect the leachate quality. Fresh wastes discharge leachates with higher contaminant concentrations (Zhao et al., 2013) than the aged waste. As the age of waste is increased, the contaminant concentrations in the leachate tend to decrease (Kulikowska and Klimiuk, 2008). Contaminant concentrations in leachate are strongly affected by the inputs of stormwater or overland flows (Trankler et al., 2005; Bendz et al., 1997). Leaching from landfills varies seasonally, and high contaminant concentrations are often associated with dry weather (Statom et al., 2004; Fan et al., 2006; Ziyang et al., 2009). When the leachate from waste is studied, the waste is often irrigated or exposed to precipitation (Korfiatis and Demetracopoulos, 1984; Weber et al., 2002). Leachate fluxes vary with climate but also with waste type. Leachate fluxes from waste in semi-arid and arid regions are expected to be less than in humid regions as there is limited external water input. Even in absence of external water input, the waste can generate in situ leaching. This in situ leaching can be substantial and can be a source of contamination.

The objective of this study was to evaluate the in situ leachate, both in terms of liquid quantity and contaminant concentrations, from typical municipal wastes in Pakistan under the absence of external water intrusions. We hypothesized that typical municipal waste in semi-arid and arid regions can generate in situ leachate, and that the leachate can contain contaminants in high concentrations, because leachate is not being diluted by external water sources. We collected leachates from freshly collected household, mixed municipal, and restaurant waste. Waste was covered to protect from external water inputs, and in situ leachate was analyzed for water quality parameters, i.e., metals, organic carbon, salts, and nutrients. Concentrations were compared to environmental quality standards to assess the potential risk of environmental contamination.

MATERIALS & METHODS

Three organic streams of fresh municipal solid waste were monitored for leachates: household waste, restaurant waste, and mixed waste. Household and restaurant wastes were collected from primary collection points, whereas mixed waste was taken from the Losar Dumpsite (official dumpsite of Rawalpindi City, Pakistan). Wastes were mixed manually as well as mechanically, and representative samples were taken by the quartering and coning method (ASTM, 2003). To characterize the waste, the waste streams were then sorted by waste component (e.g., yard waste, food waste, plastics), weighed on wet basis for each component, and the moisture content was determined. Moisture content was measured by heating each component at 60oC until the sample reached a constant weight (Wu et al., 2012). Then, the overall moisture content of the waste streams was calculated based on a weighted average of the individual components. Three high density polyethylene (HDPE) containers of equal size (0.85 m height, 0.54 m diameter) were used for the leaching experiments. A hole was made at the bottom of each container and a metal strainer was fixed to allow leachate to drain. The wastes were filled into the containers to an equal volume of 0.16 m³ (i.e., packed to the height of 0.7 m). The containers were then tightly closed with polyethylene sheets to avoid evaporation and intrusion of water from precipitation. The wastes were not compacted; rather the wastes were allowed to settle at their own weights. The wastes were of similar age, i.e., freshly collected. The temperature during the experimental period ranged from 26 - 33°C with an average value of 29°C. Leachate was allowed to pass through the strainers under gravity into polyethylene sampling bottles, which were then collected for chemical analysis. Leachate was collected after every 1.25 L of outflow volume. The parameters analyzed were dissolved organic carbon (DOC), chemical oxygen demand (COD), total phosphorus (tot-P), total nitrogen (tot-N), pH, electrical conductivity (EC), total dissolved solids (TDS), chloride (Cl⁻), and metals (Fe, Cu, Cr, Zn, Pb, Mn, and Cd). A closed reflux method (APHA, 2005) was used for measuring the chemical oxygen demand. The samples were filtered (0.45 µm) and digested in HNO3 before analyzing the metals with a Flame Atomic Absorption Spectrophotometer (Phoenix-986, 2010, Biotech Engineering Co. Ltd, UK) with a detection limit of 10 µg/L for all metals. Phosphorus was determined by a spectrophotometer (Spectronic Genesys 5) after digestion. A TOC analyzer (Analytik-jena, multi N/C UV HS with a detection limit of $2 \mu g/L$) was used to measure DOC from 0.45 µm filtered samples. Correlations between waste characteristics and leachate concentrations were analyzed by Pearson correlation coefficients. Statistical analyses were done with R (R Core Team, 2013).

RESULTS & DISCUSSION

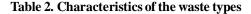
The detailed composition of the wastes is shown in Table 2. Household waste consisted of 100% green organic waste, whereas restaurant waste had 95% organics with 5% of plastics and Styrofoam crockery. In contrast, mixed waste consisted of 82% organics and 18% construction and demolition waste. Household waste was all degradable, while restaurant waste had some slowly degradable materials and mixed waste contained an inert fraction along with degradable waste. The initial moisture content of household waste, restaurant waste, and mixed waste was 3.17, 2.02, and 1.74 g of H₂O/g of dried mass of waste, respectively.

es
mat
cli
different
in.
wastes
solid
pal
ici
y mun
by
duced b
duc
pro
uxes
flux
ıte
chî
Lea
.
e)
Tabl

					~7	Leachate Hux		
Location	Climate	W aste type (% w eight)	External water source	Experimental setup	Outflow flux ^a (mm/day)	Leac hate Outflow/Inflow Ratio	Time period (months)	Reference
Thailand	Tropical	Organics (59), plastics (24), glass (7), leather/rubber (5), ferrous metal (1)	Rain [all	Lysimeters	3.24	09.0	35	Trankler et al. (2005)
Bangladesh	Subtropical	Food and vegetable waste (93), plastics and polythene (3), leather and rubber (2), others (2)	Rainfall	Lysimeters	0.2	0.16	27	Rafizul <i>et al.</i> (2012)
Greece	Mediterranean		Rainfall	Landfill	0.29	0.36	12	Tatis and Zouboulis (2002)
Lebanon	Mediterranean	Paper/cartiboard (11.09), food waste (63.45), textiles (2.4), plastics (11.3), glass (4.6), metals (2.6), wood (0.15), others (1.5)	Rain fall	Landfill	1.4	0.66	18	El-Fadel <i>et al.</i> (2002)
Sweden	Temperate	Mixed household and industrial waste, sewage sludge	Rain [a1]	Lysimeters	0.16	0.25	78	Bendz et al. (1997)
South Africa	Semi-Arid	Paper (34), plastics (7), glass and metals (16), organics (30), ash and dust (2), unclassified (8)	Rainfall	Lysimeters	0.73	0.45	12	Fourie <i>et al</i> .(1999)
South Africa	Semi-Arid	Construction and demolition waste (64), paper and cardboard (11), plastics (8), metals (2.5), organics and textiles (2)	Rainfall	Lysimeters	0.08	0.02	61	Blight (2005)
Pakistan	Semi-Arid	Fuits/regetables (58.4), grass clippings (26.8), shubs and twigs (14.8)	None	Column	96.0	0.23	1.1	This study
Pakistan	Semi-Arid	Fruits/vegetables (49.9), grass clippings (15.2), shrubs and twigs (11.7), meat and bones (1.1), fabric (4.1), construction and demolition (17.9)	None	Column	1.09	0.28	1.5	This study
Pakistan	Semi-Arid	Fruits/vegetables (31.5), rice and snacks (13.8), meat and bones (17.5), mixed left over food with disposable crockery (32.2), plastics (5.0)	None	Column	0.98	0.30	1.7	This study

Int. J. Environ. Res., 9(1):187-196, Winter 2015

Waste type	Mass (kg)	Water content (g of H ₂ O / g of DM)	Organic matter (% weight)	Density (kg/m ³)	Composition (% weight)
Household	43.8	3.17	100	274	Fruits/vegetables (58.4), Grass clippings (26.8), and Shrubs and twigs (14.8)
Restaurant	63.7	2.02	95	399	Fruits/vegetables (31.5), Rice and Snacks (13.7), Meat and bones (17.5), Mixed left over food with disposable crockery (32.2), and plastics (5)
Mixed	55.5	1.74	82	348	Fruits/vegetables (49.9), Grass clippings (15.2), Shrubs and twigs (11.7), Meat and Bones (1.1), Fabric (4.1), and Construction and Demolition (17.9)



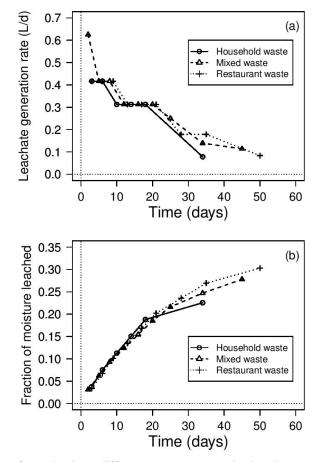


Fig. 1. Leachate outflow from the three different waste streams during the experiment period: (a) leachate fluxes, and (b) cumulative leachate volume normalized by the initial moisture content

Fig. 1a shows the leachate fluxes (mm/day) from different waste streams plotted against time elapsed after filling the waste containers. In the beginning, leachate fluxes were high for all wastes, but then the fluxes decreased until the leachate generation eventually ceased. The total volume of leachate generated by household waste, mixed waste, and restaurant waste was 7.5 L, 11.25 L, and 11.25 L, respectively. Drainage ceased after 34, 45, and 50 days for household waste, mixed waste, and restaurant waste, respectively. The cumulative leachate was normalized with the initial water content to measure the amount of volume leached (Fig. 1b). The total leachate volume ranged from 20 to 30% of the initial

Waste type	Time (days)	Volume reduced (%)	Settlement height $S_t(m)$	Coefficient of settlement C _a
Household	34	74.4	0.52	0.49
Restaurant	50	40	0.28	0.24
Mixed	45	33.1	0.23	0.20

Table 3. Settlement parameters of the three waste types

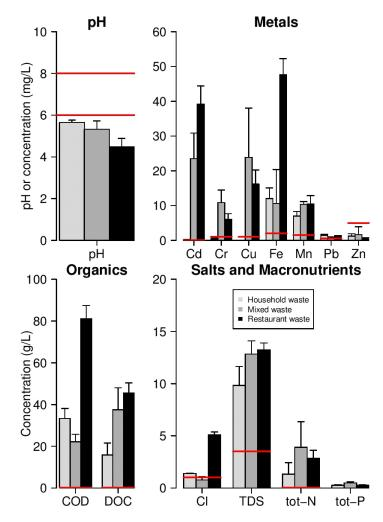


Fig. 2. Water quality parameters of the different waste leachates. Error bars indicate one standard deviation; solid red lines indicate range (pH) and limits of environmental quality standards

moisture content. Some of the initial moisture of municipal solid waste is likely used for biological degradation and oxidation/reduction reactions (Pommier and Lefebvre, 2009). The quantity of leachate generated by municipal solid waste is dependent upon the amount of rainfall or any other source of water entering into the landfill and the evaporation rates in that area (Blight, 2005). Table 1 shows leachate fluxes produced by various waste types in different climates. The leachate generation rates tend to decrease in drier areas. However, as our results here show, the waste itself produces a measurable amount of leachate without any other source of water entering into the waste. The initial leachate fluxes from the waste itself can be substantial (Fig. 1), although over longer periods of time the average leachate fluxes diminish, as the leaching ceases. Initially, the bulk density of the waste was low, but as the waste settled, the density increased and the proportion of smaller pores increased. This leads to an increasing moisture holding capacity of the waste (Wu et al., 2012). The unsaturated hydraulic properties of waste with respect to waste depth and age was studied by Wu et al. (2012), and they found that over time, the residual water content and the field capacity of organic waste increased. Kjeldsen et al. (2002), in their review article on composition of landfill leachate, point out that leachate discharges are high in the beginning when settlement of waste occurs. In our experiments, a significant reduction in waste depth was observed during the leaching period. Table 3 shows the volume reduction and settlement heights. The settlement of municipal solid waste leads to higher leachate volumes especially in fresh wastes (Kjeldsen et al., 2002). Dixon and Jones (2005) reviewed the mechanical behavior of municipal solid waste. They concluded that heterogeneity of waste and rate of decomposition strongly affect the settlement behavior. As there was no external pressure applied for settlement in our experiments and if we assume that the total height of the waste is uniform, the settlement can be quantified by a coefficient of compression (C_a) from a onedimensional consolidation model (El-Fadel et al., 1999):

$$C_{a} = S_{t} / [H_{a} \log(t/t_{t})]$$
⁽¹⁾

Where C_{α} is the coefficient of compression, S_t is the settlement (m), t is the settlement time (days), t_r is a reference time (days), and H_0 is the initial waste thickness (m).

The calculated C_a values are shown in Table 3. The reference time (t_r) used to calculate C_a was 1 day, as suggested by El-Fadel et al. (1999). In our study, C_a represents overall compression during the leachate drainage period. Household waste, having the highest organic proportion, had the highest C_a value (C_a = 0.48), which is consistent with the findings of El-Fadel et al. (1999), who attributed the higher values of C_a as a consequence of enhanced biodegradation of organic waste. The C_a values of the other two waste types were within the typical range ($C_a = 0.02$ to 0.35) reported by Babu et al. (2010). The volume reduction in restaurant and mixed waste was not as significant as in the household waste due to the presence of bulky materials like construction and demolition waste and plastics. Fig. 2 shows the water quality parameters of the leachate in comparison with the Pakistan National Environmental Quality Standards (NEQS) for wastewater discharge. The pH of the leachates was acidic and below the environmental quality standard (Fig. 2). Leachate from restaurant waste was the most acidic (average pH 4.5), and it generally also contained the highest amounts of metals. The low pH dissolves metals in waste (Kjeldsen et al., 2002), thereby causing the highest concentrations of metals in the restaurant leachate. Most metals exceeded the environmental quality standards, in many cases by several orders of magnitude. The only metal not exceeding the standards for all three waste streams was Zn. Leachate from household waste generally had the lowest metal concentrations. The metal concentrations in Fig. 2 represent dissolved metals, i.e., metals filtered through a 0.45 µm filter. This excludes larger colloids, but includes metals complexed with fulvic or humic substances. Gounarls et al. (1993) observed that colloids play an important role in heavy metal mobilization in landfill leachates. The metal-laden colloid concentrations are most pronounced in early stages of waste decomposition, and decrease with time (Gounarls et al., 1993). In anaerobic decomposition, metals are reduced and are mobilized by forming complexes with organic compounds. Xiaoli et al. (2013) reported higher reactivity between heavy metals and humic substances in leachates produced by anaerobic as compared to semi-aerobic degradation. As most bivalent metals tend to form complexes with dissolved organic matter (McBride, 1994), it is likely that a large fraction of the metals leached in our experiment were associated with dissolved organic matter. Indeed, the highest metal concentrations in leachate were observed in restaurant and mixed wastes, which also had high amounts of dissolved organic matter. For household waste leachate, Cd, Cr, and Cu did not exceed the environmental quality standards, however for the other two waste streams, these metals exceeded the standards by up to 300 times. Construction and demolition waste, meat/bones, and mixed leftover waste present in mixed and restaurant waste can contain higher values of Cd and Cr. Holm et al. (1995) found a strong correlation of Cd with dissolved organic carbon. They characterized the dissolved Cd speciation in organic-rich leachates from various sources and concluded that Cd forms organic complexes which can mobilize Cd.

The leachate contained large amounts of organics, which was evident by DOC and COD having values exceeding the environmental quality standards by up to 800 times (Fig. 2). Higher values of both COD and DOC are indicative of initial phases of waste degradation with an elevated rate of decomposition (El-Fadel *et al.*, 2002). Our results were similar to those of Zhao *et al.* (2013) who analyzed leachates from fresh wastes. COD and DOC were highest in the restaurant waste. Restaurant waste generally has high density and high proportion of organic material, resulting in elevated COD and DOC values in its leachate. As COD is a composite parameter for the oxygen requirement of both organics and inorganics in a solution, the representation of organics can be

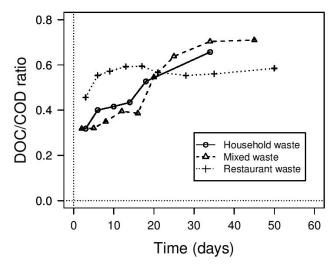


Fig. 3. DOC/COD ratios in leachates during t

Table 4. Pearson correlation coefficients of various waste characteristics with total contaminant loads in
leachate (chemical oxygen demand (COD), dissolved organic carbon (DOC), total dissolved solids (TDS), total
nitrogen (tot-N), and Cu)

Waste characteristics	Units	COD	DOC	TDS	Tot-N	Cu	
waste characteristics	Cints	Pearson correlation coefficients					
Initial moisture content	g of H ₂ O/kg of DM	0.76	0.67	0.74	0.96	0.96	
Total leachate volume	m^3/m^3 of available moisture	1.00	1.00	1.00	0.88	0.88	
Initial density	kg/m^3	0.98	1.00	0.99	0.81	0.81	
Organic proportion	kg/kg of DM	1.00	1.00	0.98	0.93	0.93	
Volume reduction	m^3/m^3 of DM	-0.91	-0.93	-0.87	-0.99	-0.99	

depicted by the ratio of DOC/COD. Fig. 3 shows the dynamics of the DOC/COD ratio during our study period. For house- hold and mixed wastes, the DOC/ COD ratio was initially around 0.3 and increased with time to 0.6 to 0.7. This indicates that during the experimental time, degradation processes converted organic material more and more into DOC. On the contrary, the restaurant waste showed rather constant DOC/COD ratios, probably because of higher levels of non-carbon oxygen-demanding substances initially present in waste or due to slowly degradable organics that retard the degradation process. Ziyang et al. (2009) assessed the long-term variation in components of COD in the different phases of the degradation process and concluded that organic carbon is the major portion of COD in the early stage of degradation. Chloride exceeded the environmental quality standards in household and restaurant waste leachates; however, remained within the limits in the mixed waste leachate (Fig. 2).

The amount of total dissolved solids in the leachates from three waste types was almost three times higher than the environmental quality standard, which itself is even more saline than seawater. The contribution of chloride in TDS is less than ten percent, and other species like carbonates, sulfates, nitrates, and phosphates have major influence on the salinity of leachates. Total nitrogen also exceeded the environmental quality standards in all waste types. High nitrogen concentrations in leachate are common. Cheng and Chu (2011) even proposed to use leachates high in nitrogen as fertilizer. Total phosphorus showed high values of 0.25, 0.48 and 0.26 g/L for household waste, mixed waste, and restaurant waste, respectively. No environmental quality standards for phosphorus are available in Pakistan, but our measured concentrations exceed standards of point source phosphorus discharges in the US by a factor of 200 to 500 (e.g., the standard for phosphorus discharge from waste water treatment plants in the state of Wisconsin

is 1 mg/L (Wisconsin Department of Natural Resources, 2012)).

The normalization equation used by Rafizul *et al.* (2012) describes the total loading of a particular contaminant in the leachate per unit weight of the waste:

$$L = CV/M_{w}$$
(2)

Where, L is contaminant load (mg/kg of the waste), C is concentration of contaminant in leachate (mg/L), V is leachate volume (L), and M_w is total mass of the waste (kg). Equation (2) was used to calculate the total loads of individual contaminants with respect to leachate volume discharged and the initial weight of the wastes. These values were then correlated with waste characteristics.

Table 4 shows the correlation coefficients of normalized waste characteristics with total contaminant loads of the leachate (COD, DOC, TDS, tot-N, and Cu). The initial moisture content (g of H_2O/g of DM) significantly correlated with tot-N and Cu loads, but COD, DOC, and TDS were not significant. All the contaminants strongly correlated with the fraction of leachate volume per unit available moisture in the wastes. Similarly, the initial waste density (kg/m³), and organic proportion (kg/kg of DM) had a strong effect on all the contaminant loads in the leachate.

Waste settlement was negatively correlated with the contaminant loads: the higher the settlement, the lower was the contaminant load. Pommier and Lefebvre (2009) studied the impact of moisture content on biodegradation of heterogeneous solid waste and reported that the retention of moisture is dependent upon the field capacity of the waste. Heterogeneity of the waste affects waste settlement and water retention behavior and thereby affects the leachate volume. The settlement increases the leachate volume hence diluting the original contaminant concentrations.

CONCLUSIONS

Our results show that typical waste deposited in landfills in Pakistan leaches considerable amounts of contaminants, even in the absence of external water inputs as is the case in semi-arid and arid regions. The concentrations of metals, organic materials, and nutrients exceeded the environmental water quality standards manifold, indicating that waste leachate poses a threat to surface and ground water. This is of particular concern because most landfills in Pakistan and other developing countries, are not lined, so that leachate will seep unhindered into the underlying soil. The semi-arid climate does not prevent leaching of contaminants, but rather accentuate the problem as contaminant concentrations are even higher because there is no dilution with rainwater. Current landfill management practices in Pakistan therefore need to consider the toxic nature of leachate from municipal waste, and methods have to be developed to either contain contaminants in the waste or collect and treat the leachate before it is discharged to surface and ground waters.

ACKNOWLEDGEMENTS

We thank the Higher Education Commission (HEC) of Pakistan and the National University of Sciences and Technology (NUST) Islamabad, Pakistan, for supporting the study. We also thank both the institutions to support a one-year visit of Hamid Iqbal to Washington State University.

REFERENCES

Abu-Daabes, M., Qdais, H. A. and Alsyouri, H. (2013). Assessment of heavy metals and organics in municipal solid waste leachates from landfills with different ages in Jordan. Journal of Environmental Protection, **4**, 344–352.

APHA, (2005). Standard Methods for the Examination of Water and Wastewater. 21st Edition ed, New York.

ASTM, (2003). Standard Test Method for Determination of the Composition of Unprocessed Municipal Solid Waste, ASTM D5231-92. American Society for Testing and Materials, ASTM International, West Conshohocken, PA.

Aziz, S. Q., Aziz, H. A., Yusoff, M. S., Bashir, M. J. K. and Umar, M. (2010). Leachate characterization in semiaerobic and anaerobic sanitary landfills: A comparative study. Journal of Environmental Management, **91**, 2608–2614.

Babu, G. L. S., Reddy, K. R., Chouskey, S. K. and Kulkarni, H. S. (2010). Prediction of long-term municipal solid waste landfill settlement using constitutive model. Practice Periodical of Hazardous, Toxic and Radioactive Waste Management, **14**, 139–150.

Bendz, D., Singh, V. P. and Akesson, M. (1997). Accumulation of water and generation of leachate in a young landfill. Journal of Hydrology, 203, 1–10.

Butt, I. and Ghaffar, A. (2012). Ground water quality assessment near Mehmood Boti Landfill, Lahore, Pakistan. Asian Journal of Social Sciences and Humanities 1, 13–24.

Cheng, C. Y. and Chu, L. M. (2011). Fate and distribution of nitrogen in soil and plants irrigated with landfill leachate. Waste Management, **31**, 1239–1249.

Cotman, M. and Gotvajn, A. Z. (2010). Comparison of different physico-chemical methods for the removal of toxicants from landfill leachate. Journal of Hazardous Materials, **178**, 298–305.

Cripps, J. M. and Jenkins, D. (1964). A COD method suitable for the analysis of highly saline waters. Water Pollution Control Federation, **36**, 1240–1246.

Demirbilek, D., Onal, A. O., Demir, V., Uslu, G. and Arslanoglu-Isik, H. (2013). Fate and distribution of nitrogen in soil and plants irrigated with landfill leachate. Environmental Monitoring and Assessment, **31**, 1239–1249.

Dixon, N. and Jones, D. R. V. (2005). Engineering properties of municipal solid waste. Geotextiles and Geomembranes, **23**, 205–233.

El-Fadel, M., Bou-Zeid, E., Chahine, W. and Alayli, B. (2002). Temporal variation of leachate quality from presorted and baled municipal solid waste with high organic and moisture content. Waste Management, **22**, 269–282.

El-Fadel, M., Findikakis, A. N. and Leckie, J. O. (1997). Environmental impacts of solid waste landfilling. Journal of Environmental Management, **50**, 1–25.

El-Fadel, M., Shazbak, S., Saliby, E. and Leckie, J. O. (1999). Comparative assessment of settlement models for municipal solid waste landfill applications. Waste Management Research, **17**, 347–368.

Fan, H.-J., Shu, H.-Y., Yang, H.-S. and Chen, W.-C. (2006). Characteristics of landfill leachates in Central Taiwan. Science of the Total Environment, **361**, 25–37.

Flyhammar, P. (1997). Estimation of heavy metal transformations in municipal solid waste. Science of the Total Environment, **188**, 123–133.

Gounarls, V., Anderson, P. R. and Holsen, T. M. (1993). Characteristics and environmental significance of colloids in landfill leachate. Environmental Science and Technology, **27**, 1381–1387.

Holm, P. E., Andersen, S. and Christensen, T. H. (1995). Speciation of dissolved cadmium: Interpretation of dialysis, ion exchange and computer (GEOCHEM) methods. Environmental Monitoring and Assessment, **29**, 803–809.

Jambeck, J. R., Townsend, T. and Solo-Gabriele, H. (2004). Leachate quality from simulated landfills containing CCA-treated wood, Environmental Impacts of Preservative-Treated Wood Orlando, Florida, USA. pp. 98–112.

Kanmani, S. and Gandhimathi, R. (2013). Assessment of heavy metal contamination in soil due to leachate migration from an open dumping site. Applied Water Science, **3**, 193–205.

Kjeldsen, P., Barlaz, M. A., Rooker, A. P., Baun, A., Ledin, A. and Christensen, T. H. (2002). Present and longterm composition of MSW landfill leachate: A review. Critical Reviews in Environmental Science and Technology, **32**, 297–336.

Komilis, D., Evangelou, A., Giannakis, G. and Lymperis, C. (2012). Revisiting the elemental composition and the caloric value of the organic fraction of municipal solid wastes. Waste Management, **32**, 372–381.

Lu, J., Wang, X., Shan, B., Li, X. and Wang, W. (2006). Analysis of chemical compositions contributable to chemical oxygen demand (COD) of oilfield produced water. Chemosphere, 62, 322-331.

Mor, S., Ravindra, K., Dahiya, R. P. and Chandra, A. (2006). Leachate characterization and assessment of groundwater pollution near municipal solid waste landfill site. Environmental Monitoring and Assessment, **118**, 435–456.

Oman, C. B. and Junestedt, C. (2008). Chemical characterization of landfill leachates 400 parameters and compounds. Waste Management, **28**, 1876–1891.

Pommier, S. and Lefebvre, X. (2009). Impact of moisture content on the biodegradation of heterogeneous solid waste: Simulations by a new modeling framework, Third International Workshop Hydro-Physico-Mechanics of Landfills Braunschweig Germany.

Rafizul, I. M., Howlader, M. K. and Alamgir, M. (2012). Construction and evaluation of simulated pilot scale landfill lysimeter in Bangladesh. Waste Management, **32**, 2068–2079.

Renou, S., Givaudan, J.-G., Poulaina, S., Dirassouyan, F. and Moulin, P. (2008). Fate and distribution of nitrogen in soil and plants irrigated with landfill leachate. Journal of Hazardous Materials, **150**, 468–493.

Shekdar, A. V. (2009). Sustainable solid waste management: An integrated approach for Asian Countries. Waste Management, **29**, 1438–1448.

Statom, R. A., Thyne, G. D. and McCray, J. E. (2004). Temporal changes in leachate chemistry of a municipal solid waste landfill cell in Florida, USA. Environmental Geology, **45**, 982–991.

Tchobanoglous, G., Theisen, H. and Vigil, S. (1993). Integrated Solid Waste Management: Engineering Principles and Management Issues. 2nd Edition ed. Mc Graw-Hill, New York.

Tillman, D. A., Rossi, A. J. and Vick, K. M. (1989). Incineration of Municipal and Hazardous Solid Wastes. 2nd Edition ed. Academic Press, Inc., San Diego, California.

Toufexi, E., Tsarpali, V., Efthimiou, I., Vidali, M.-S., Vlastos, D. and Dailianis, S. (2013). Environmental and human risk assessment of landfill leachate: an integrated approach with the use of cytotoxic and genotoxic stress indices in mussel and human cells. Journal of Hazardous Materials, **260**, 593–601.

Weber, W. J., Jang, Y.-C., Townsend, T. G. and Laux, S. (2002). Leachate from land disposed residential construction waste. Journal of Environmental Engineering, **128**, 232-245.

Wu, H., Wang, H., Zhao, Y., Chen, T. and Lu, W. (2012). Evolution of unsaturated hydraulic properties of municipal solid waste with landfill depth and age. Waste Management, **32**, 463–470.

Xiaoli, C., Yongxia, H., Guixiang, L., Xin, Z. and Youcai, Z. (2013). Spectroscopic studies of the effect of aerobic conditions on the chemical characteristics of humic acid in landfill leachate and its implication for the environment. Chemosphere, **91**, 1058–1063.

Yusmartini, E. S., Setiabudidaya, D., Ridwan, Marsi and Faizal (2013). Characteristics of leachate at Sukawinatan landfill, Palembang, Indonesia. Journal of Physics: Conference Series, **423**, 120-148.

Zhao, J., Lu, X.-Q., Luo, J.-H., Liu, J.-Y., Xu, Y.-F., Zhao, A.-H., Liu, F., Tai, J., Qian, G.-R. and Peng, B. (2013).

Characterization of fresh leachate from a refuse transfer station under different seasons. International Biodeterioration and Biodegradation, **85**, 631-637.

Ziyang, L., Youcai, Z., Tao, Y., Yu, S., Huili, C., Nanwen, Z. and Renhua, H. (2009). Natural attenuation and characterization of contaminants composition in landfill leachate under different disposing ages. Science of the Total Environment, **407**, 3385–3391.